

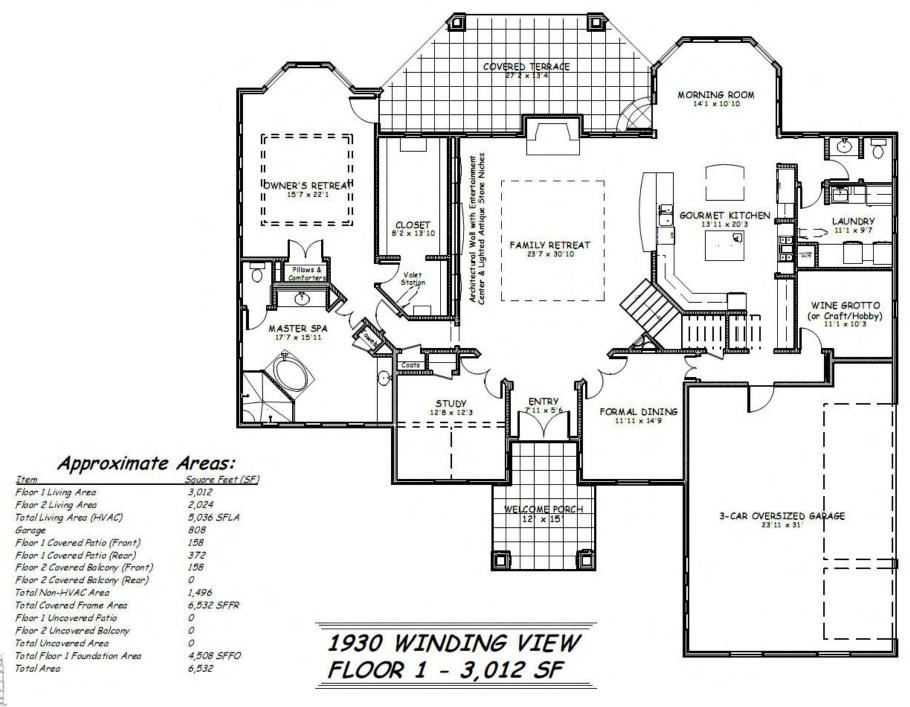
1930 Winding View In the Desirable Summerglen Subdivision

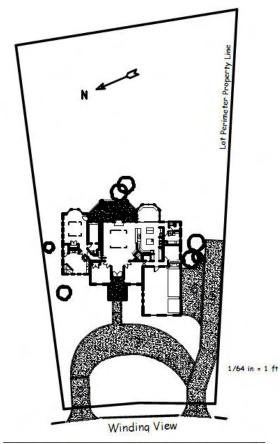
Let us bring your dreams to life!



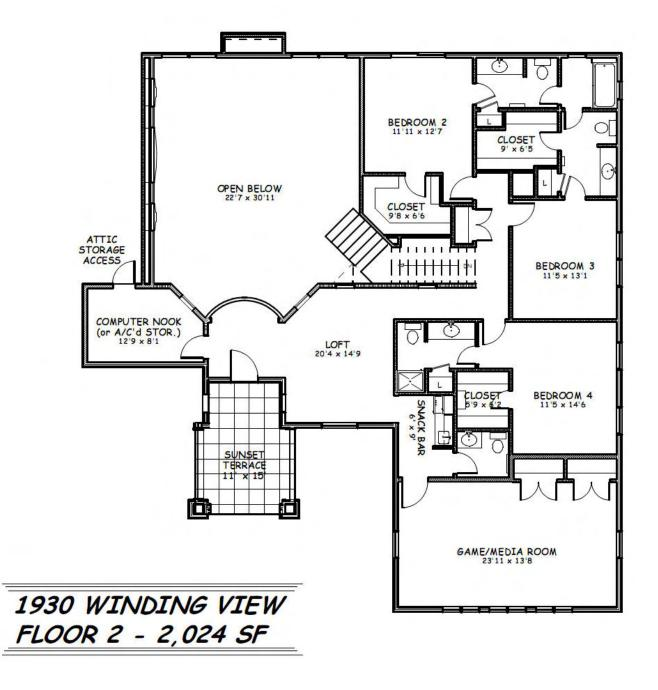








1930 WINDING VIEW PLOT PLAN - 0.741 ACRES (ALL TREES NOT SHOWN)





# Design Features

### 1930 Winding View ♦ Summerglen Subdivision

♦ Gourmet Kitchen ♦ Wine Grotto/Hobby ♦ Study ♦ Loft ♦ Game/Media ♦ 4 Bedrooms ♦ 3 Full/2 Half Baths ♦ 3-Car Garage ♦ Approximately 5,036 Square Feet ♦

#### Architectural Design

- **♦ Functional Architectural Design**
- **♦** Exciting Elevations & Design Features
- **♦ Towering Antique Stone Fire Place**
- **♦ Leaded Glass Double Entry Door**
- **♦ Comprehensive Architectural Multi-Level Lighting Systems including Lighted Niches, Under Cabinet** Lighting, Cove Lighting & more
- **♦** Ceiling Fans in all Areas Including Master Bath
- Solid Core Doors
- Premium Hardware
- Engineered Foundation
- ♦ High Ceilings: 22', 10', 9'
- ♦ High Base Boards, Rounded Corners
- "Old World Plaster" Textured Walls
- ♦ 100% Masonry Exterior
- **♦** Granite Countertops
- ♦ Terrazzo, Porcelain and/or Ceramic Tile
- ♦ 40 Oz Carpet with 1/2" 6 Pound Pad
- **♦** Front Landscaping & Irrigation System

#### Convenience

- Instant Hot Water at Wetbars, Kitchen, Garden Tubs
- ♦ Soffit Electrical Outlets for Holiday Lighting
- Lighting on Stairs & Halls
- **♦ Kitchen Designed Active & Passive Work Areas**
- Water Softener Loop
- **♦** Pre-Wired for Sound & Computer Internet
- **♦ Central Vacuum System**
- ♦ 2 Gas 80 Gallon Hot Water Heaters
- Gas Radiant Heaters on Rear Patios
- **◆ Castlerock Silent Mid-Floors**<sup>TM</sup>:
  - ♦ 1/2" Thick Heavy (6 oz.) Carpet Pad
  - ♦ 3/4" Self-Leveling Gypcrete
  - ♦ 3/4" OSB Wood Decking (Glued & Nailed)
  - ♦ 12" TJI I-Beam
  - ♦ 5/8" Gypsum Board on Ceiling Below

#### Energy Conservation

- ◆ A Certified CPS Energy "Smart Energy Builder"
  ◆ Castlerock Energy Wall Envelope TM:
- - ♦ 2x6 Exterior Walls
  - ◆ R-19 Insulation
  - **♦ OSB Exterior Wall Sheathing**
  - **◆ Double Pane LoE2 Windows**
- **◆** Castlerock Energy Roof Cap<sup>TM</sup>:
  - **♦ OSB Roof Decking with Foil Radiant Barrier**
  - **♦ R-38 Attic Insulation**
  - **◆ Continuous Soffit & Ridge Vents**
- 3 HVAC's (12+ Seer) with Gas Heat
- Gas & Electric Connections for Cooktop & Drver
- **♦ Low Voltage Overnight Lighting**

#### Privacy

- **♦ Home's Lot Selection & Orientation on Lot**
- **♦ Double Pane Low Sound Transmitting Windows**
- Sound Attenuation Insulation: Baths, Owners Retreat, Laundry, Hobby, Between Living Areas & Bedrooms
- ◆ Private Access Between Bedrooms & Baths
- Mid-floor Insulation

## Safety Package

- ◆ Security System
- Fire Alarm with Battery Backup
- **♦ Perimeter Soffit Lighting**

#### Site

- 0.741 Acre Level Well-Treed Ridge-top Lot
- ◆ Large Rear Yard Enjoys the Prevailing Southeasterly Breeze & **Evening Shade**
- ◆ Sunrise & Sunset Views From Second Floor